



FACT BOOK 2021-2022

Contents

| Introduction |
|--|
| About the IRA office6 |
| General Information7 |
| USEK Background and Mission8 |
| Academics Units9 |
| Administrative Units |
| Regional University Centers (RUC)10 |
| Accreditations, Evaluations, Rankings10 |
| Leadership14 |
| Board of Trustees15 |
| President |
| Former Presidents17 |
| Academic and Research Council |
| Students |
| Applications and Admissions21 |
| Applications by Academic Unit - Fall 2021-202221 |
| Applications by Level |
| Applications by Program |
| Registered Students |
| Registration by Academic Unit25 |
| Enrollment Trend |
| Registration by Level |
| Registration by Campus / RUC26 |
| Registration by Academic Unit and Level |
| Registration by Academic Unit and Gender28 |
| Registration by Program |
| Retention and Graduation |
| Overall First Year Retention Rate |
| First Year Retention by Unit |
| First Year Retention by Program33 |
| Graduates by Academic Unit |
| Honors List by Academic Unit |
| Graduates by Program |
| 150% Graduation Rate |

| Drop-out Ratio by Academic Unit | 39 |
|--|----|
| Probation Rates by Academic Unit | |
| Undergraduate Program Change Requests | 40 |
| Course Management | 42 |
| Variation of number of sections and average of Registered Students | 43 |
| Grades Distribution | 44 |
| Changed Grades by Faculty/Institute | 45 |
| Faculty and Staff | 46 |
| Faculty Members by Type | 47 |
| Distribution of Full-time Faculty Members by Degree | 47 |
| Distribution of Full-time Faculty Members by Rank | 47 |
| Full-time Faculty Members Age Distribution | 47 |
| Full-time Faculty Members Age Distribution by Rank | 48 |
| Faculty Applications and Recruitment | 48 |
| International Relations | 49 |
| List of Memberships | 50 |
| General Agreements | 52 |
| Specific Agreement | 54 |
| International Grants | 57 |
| Higher Center for Research | 58 |
| List of projects supported by HCR - Year 2022 | 59 |
| List of projects supported by AUF and CNRSL | 59 |
| Articles Publication 2022 | 59 |
| Library | 61 |
| Overview | 62 |
| Print and Electronic Collection | 62 |
| Digital Collection | 62 |
| Special Collection | 62 |
| Facts and Figures 2021-2022 | 63 |
| Facilities | 63 |
| Public Services | 63 |
| Collection | 63 |
| Restoration Projects | 63 |
| Staff | 63 |
| Professional Development | 63 |

| Partnership | |
|---|----|
| Physical Exhibits | 63 |
| USEK Cares | 65 |
| Financial Aid | 66 |
| Continuous Teaching and Learning Improvement | 66 |
| Course Feedback Survey Results | |
| Welfare of people on campus | 67 |
| Students Participation | 67 |
| General Impression on the services at USEK | 67 |
| Possibility of choosing USEK in case of deciding to re-register in a university | |
| Corporate Image | 69 |

Introduction

Introduction

The Fact Book presents a global picture of the University, providing a snapshot of our operations and performances to both internal and external constituents. Our goal is to collect, analyze and disseminate data about various aspects of the University life. The collected data provides support for decision making, also plays a part in the University's strategic planning as it reflects the current status of the University, serves as a self-assessment tool and offers important information about the proficiency of the academic programs offered at USEK.

We wish to thank our colleagues in the University departments who assisted in collecting information for this Fact Book. As always, we encourage all comments, suggestions, and insights for future Fact Books.

Please do not hesitate to contact us on <u>oira@usek.edu.lb</u> and let us know how we can serve you better.

About the IRA office

Mission

The Institutional Research and Assessment Office (previously known as Quality Assurance and Institutional Effectiveness Office) supports the University to achieve its mission through various initiatives such as planning, assessing, and improving administrative and academic performance in alignment with international accreditation standards, where applicable. The office collects and analyzes data that is disseminated for decision making and reporting purposes.

Vision

The vision of the Office is to become a national and regional model through assessment and Accreditation.

Adherence to Quality Networks











General Information

USEK Background and Mission

Background

USEK was founded in 1938 as an independent private Catholic institution, by the Lebanese Maronite Order (hereafter referred to as the "OLM") who have served higher education in monasteries since the 18th century. Preceding the first Lebanese Law of Higher Education, put into effect in 1961, USEK was officially certified as a private higher education institution under the new law in 1962. Since 1997, the University has adopted the North American credit system in a move toward an American-style institution to facilitate students' credit transfer and recognition locally and abroad.

Mission

Since its founding, USEK has sought to contribute to the development of all its students through quality educational programs and research in various fields of study. By providing a high-quality American-style education to its students, and in accordance with Article 92 of the Constitutions of the OLM (ed. 2012), and the social teaching of the Catholic Church in universities, USEK prepares future leaders for innovation, professional growth and life-long learning in Lebanon, within the Middle East and throughout the world. USEK is committed to a faith-based educational development of its students rooted in the Catholic tradition whereby spiritual values and ethics as well as respect for cultural and religious pluralism are supported.

History

- **1938** Founding of the OLM institution, a one-building scholasticate (now Building A) where theology, philosophy, letters and canon law were taught and continue to be taught today.
- **1962** Following the enactment of the law of higher education in Lebanon, the scholasticate became the Holy Spirit University of Kaslik (USEK).
- 1997 Adoption of the North American credit system
- **2000** Founding of three Regional University Centers in the North (Chekka), South (Rmeich) and Bekka (Zahle).
- 2012 Awarded evalag European institutional accreditation renewed in 2017
- **2016** Awarded ABET accreditation for nine computing and engineering programs.
- **2017** Awarded evalag accreditation for the humanities and social sciences programs.
- **2018** Awarded ABET accreditation for two applied and natural sciences and the civil engineering programs.
- 2019 Implementation of the new academic structure: Faculty of Arts and Sciences, Pontifical School of Theology, School of Architecture and Design, Business School, School of Engineering, School of Law and Political Sciences, School Medicine and Medical Sciences.

International Certification from the National Architectural Accrediting Board (NAAB) for the Master in Architecture program.

Six-year full accreditation for the undergraduate Medical Education Program by the Association for Evaluation and Accreditation of Medical Education Programs (tepdad).

2021 Eligibility for Accreditation by the New England Commission of Higher Education (NECHE)

Academics Units

The University has recently restructured its academic units, replacing its twelve faculties and three institutes with one faculty and six schools. A new academic structure was implemented in fall 2019. The following table lists the university's academic units and their timeline:

| Academic Units | Founding dates |
|--------------------------------------|--|
| Pontifical School of Theology | 1950 Pontifical Faculty of Theology |
| | 2019 Pontifical School of Theology |
| School of Law and Political Sciences | 1950 Canon Law |
| | 1988 Faculty of Law |
| | 2019 School of Law and Political Sciences |
| Higher Institute of Political and | 2006 Affiliated to the School of Law and Political Sciences |
| Administrative Sciences | |
| Business School | 1966 Faculty of Business and Commercial Sciences |
| | 2018 Business School |
| School of Architecture and Design | 1974 Faculty of Fine and Applied Arts |
| | 2019 School of Architecture and Design |
| School of Engineering | 2000 Faculty of Sciences and Computer Engineering |
| | 2010 Faculty of Engineering |
| | 2019 School of Engineering |
| School of Medicine and Medical | 2001 |
| Sciences | |
| Higher Institute of Nursing Sciences | 1999 Affiliated to the School of Medicine and Medical Sciences |
| Faculty of Arts and Sciences | 2019 |
| Faculty of Philosophy and Humanities | 1950 |
| | 2019 Merged with the Faculty of Arts and Sciences |
| Faculty of Letters | 1950 |
| | 2019 Merged with the Faculty of Arts and Sciences |
| School of Music and Performing Arts | 1970 Institute of Musicology |
| | 1993 Faculty of Music |
| | 2019 Merged with the Faculty of Arts and Sciences |
| Faculty of Agricultural and Food | 1988 |
| Sciences | 2019 Merged with the School of Engineering and the Faculty of |
| | Arts & Sciences |
| Faculty of Sciences | 2000 Faculty of Sciences and Computer Engineering 2010 Faculty |
| | of Sciences |
| | 2019 Merged with the Faculty of Arts and Sciences |
| Faculty of Religious and Oriental | 1969 Institute of Liturgy |
| Sciences | 2011 Faculty of Religious and Oriental Studies |
| | 2019 Merged with the Faculty of Arts and Sciences |
| Institute of History & Archeology | 1972 Institute of History (affiliated to the Faculty of Letters) |
| | 2019 Merged with the Faculty of Arts and Sciences |

Administrative Units

| Access Office | Laboratories Service - Research Unit |
|--|---|
| Admissions Office | Legal Affairs Office |
| Advancement Office | Library |
| Alumni Relations Office | Office of the Registrar |
| Architecture and Maintenance Office | Organizational Development |
| Asher Center for Innovation and Entrepreneurship | Press Office |
| Career Services Office | Proctoring Office |
| Campus Safety and Security Office | Reception |
| Communications and Events Office | Relations with Public Administration Office |
| Courier Service | Social Service Office |
| Editing Office | Sports Service |
| Enterprise Information Technology Service (EITS) | Student Affairs Office |
| Green Committee | University Book Store |
| Human Resources | University Chaplain Office |
| Institutional Research and Assessment Office | USEK Counseling Center |
| International Affairs Office | University Residence |
| Internal Audit | USEK Publications Office (PUSEK) |

Regional University Centers (RUC)

| 3 Regional University Centers | Founding dates |
|---------------------------------------|----------------|
| RUC Zahle located in the Bekaa Valley | 2000 |
| RUC Chekka located in the North | 2000 |
| RUC Rmeich located in the South | 2000 |



Accreditations, Evaluations, Rankings

NECHE Eligibility

In April 2021, The New England Commission of Higher Education has determined that the Holy Spirit University if Kaslik is eligible to proceed with an application for candidacy for accreditation within two years. A determination of eligibility is not candidacy or accreditation, nor does it indicate a likelihood of eventual

accreditation. Questions about eligibility and the accreditation process should be directed to the President of the Commission.

Institutional Evaluation Program

In September 2009, USEK completed the Institutional Evaluation Program conducted by the European Association of Universities (EUA) and became the first university in the Middle East to conduct such an evaluation program. The Institutional Evaluation Programme (IEP) is an

independent membership service of the European University Association (EUA), the representative organization of universities and national rectors' conferences in 47 European countries.



PROGRAMME

of Higher Education

European Institutional Accreditation

The European Institutional Accreditation was initially granted to USEK in December 2012 for a five-year period and was renewed for an additional five years in June 2017 by the Accreditation Commission of Evalag.

MATRIX Accreditation for the Student Support Services

USEK became the first university in Lebanon and the region to gain accreditation for its student support services, which aims to ensure its commitment to offer high quality services to its students for their welfare on campus, and ultimately for supporting them in their learning, career, and life goals.

Accredited Programs

Applied and Natural Sciences

Two Science Programs are accredited by the Applied and Natural Science Accreditation Commission of ABET, http://www.abet.org, the global accreditor of college and university programs in applied science, computing, engineering, and engineering technology. The accredited programs are listed as follows:

Faculty of Arts and Sciences:

- Actuarial and Financial Mathematics (BS)
- School of Medicine and Medical Sciences
- Nursing Sciences (BS)

Computing Programs

Two Computing Programs are accredited by the Computing Accreditation Commission of ABET, http://www.abet.org, the global accreditor of college and university programs in applied science, computing, engineering, and engineering technology. The accredited programs are listed as follows:

Faculty of Arts and Sciences:

- Computer Science (BS)
- Information Technology (BS)

Engineering Programs

Eight Engineering Programs are accredited by the Engineering Accreditation Commission of ABET, http://www.abet.org, the global accreditor of college and university programs in applied science, computing, engineering, and engineering technology. The accredited programs are listed as follows:

School of Engineering:

- Agricultural Engineering (Engineering Diploma) •
- Biomedical Engineering (BE)
- Chemical Engineering (BE) •
- Civil Engineering (BE)
- Computer Engineering (BE) •
- Electrical and Electronics Engineering (BE)
- Mechanical Engineering (BE)
- Telecommunications Engineering (BE)

To know more about ABET Accreditation, please click on the following link Why Accreditation Matters



Applied and

Natural Science

Accreditation

Commission



Computing Accreditation Commission



Engineering Accreditation Commission





Architecture Program

The term "International Certification" identifies a program as comparable in educational outcomes in all significant aspects to a program accredited by the NAAB in the United States and indicates that it provides an educational experience meeting acceptable standards, even though



such program may differ in format or method of delivery. The designation is valid for six years beginning 1 January of the year in which the final visit (Visit 3) took place. In order to maintain the designation, the program must be visited again in the sixth year of the designation.

Schools with programs identified as holding NAAB International Certification are not formally "accredited" as that term is used with reference to programs in the United States and may not refer to their programs as "accredited" by the NAAB. However, students who graduate from internationally certified programs are able to apply for individualized review of their credentials on an expedited basis for purposes of the Educational Evaluation Services for Architects program administered by the NAAB on behalf of the National Council of Architectural Registration Boards.

The Holy Spirit University of Kaslik, School of Architecture and Design has received the International Certification designation from the National Architectural Accrediting Board for the following professional degree program: Master of Architecture degree (193 semester credit hours) – 2019.

French Equivalency of the Architecture Program

By decision of the French Minister of Culture on April 24, 2018, the Diploma of Master of Architecture awarded by USEK's School of Architecture and Design is recognized as being equivalent to the French Diploma in Architecture. This recognition was renewed on April 14, 2021, for a period of five years as of the academic year 2020-2021.

The French Diploma in Architecture allows its holder to practice as a salaried architect in France and offers the opportunity to enroll in the training course for "the training of the graduate architect to provide services in person". This training provides those who undergo it with the opportunity to be enrolled in the registry for exercising the profession as an independent architect.

Social Sciences and Humanities

In June 2017, eight Social Sciences and Humanities programs received the International Accreditation by the Accreditation Commission of evalag, EVALUATIONSAGENTUR BADEN–WÜRTTEMBERG <u>http://www.evalag.de</u>, known as a center of competence for quality assurance and enhancement and a source of support for higher education institutions and other scientific institutions, with commitment for good quality in teaching and learning, research and other services.

Faculty of Arts and Sciences:

- Education Basic Education (BA)
- History (BA)
- Journalism and Communication (BA)
- Language and Literature (BA)
- Modern Languages and Translation (BA)
- Philosophy (BA)
- Psychology (BA)
- Social Sciences (BA)



Medical Education

In 2019, the undergraduate medical education program offered by the school of medicine and medical sciences was granted full accreditation for six years, effective from January 2019 until December 2024, after being successfully evaluated by the Association for Evaluation and Accreditation of Medical Education Programs (tepdad). This success follows the Basic Medical Education: World Federation for Medical Education (WFME) Global Standards for Quality Improvement awarded in 2015.



Ongoing Accreditation - Business Programs

USEK is pursuing excellence and continuous improvement throughout all its programs. With regard to the business programs, the USEK Business School is currently a candidate for AACSB Accreditation.

AACSB stands for the Association to Advance Collegiate Schools of Business - the global association of leaders in education and business, dedicated to supporting and advancing quality business education worldwide.

Rankings

- Times Higher Education (THE) Impact Ranking Lebanon 2021:
 - \circ 1st for SDG 1 No Poverty
 - Joint- 1st for SDG 10 Reduced Inequality
 - 2nd for SDG 7 Affordable and Clean Energy
- QS World University Rankings 2022: Rank 571-580.
- QS Arab University Rankings 2022: Ranked number 30.
- SCImago Institutions Rankings (SIR) 2021: Ranked 2nd Best University in Lebanon.
- UI GreenMetric World University Ranking 2021: Ranked 2nd Best University in Lebanon.



Leadership

Board of Trustees



Mr. Elias Nassif Abou-Fadel Managing Partner, BD Consult



Dr. George Altirs Chair of USEK BOT President and CEO of Capelli NY



Sister Therese Antone, RSM Chancellor of Salve Regina University



Dr. Anthony Asher Chairman of Weston Inc.



Elias Ayoub, M.D. Otolaryngology, U.S.A.



Mr. Fady Chamoun Vice-Chair of USEK BOT President and CEO of Seasoned Brand LLC, U.S.A.



William "Bill" Clements, Ph.D. Vice-President and Dean of Norwich University



Bassam M. Deeb, Ph.D. Secretary of USEK BOT President of Trocaire College



Dr. Claudia Fritsche Former Ambassador



Father Dr. Talal Hachem President of The Holy Spirit University of Kaslik



Mr. Ziad Hayek Secretary General of the Leb. Higher Council for Privatization



Thomas Sabbagh, Ph.D. Prof. of Management & Leadership and Academic Assessment Expert



Mrs. Diane Elizabeth Kelly Former U.S. Consul General



Ms. Moni Sfeir Consultant and Legal Advisor Chairman and CEO Bank of



Mr. Marwan Kheireddine Chairman and General Manager, Al Mawarid Bank



Dr. Salim Sfeir Beirut



George E. Kikano, MD Dean of the College of Medicine, CMU



Fr. Professor Hady Mahfouz **OLM Superior General**

This list is sorted in alphabetical order

President




Reverend Father Talal Hachem, born in Hasbaya in 1970 and graduated with a Bachelor degree in Theology from the Holy Spirit University of Kaslik in 1998. In 2002 he obtained a Bachelor degree in Law followed by a Masters' degree in Canon Law in 2004 both from the University of Strasbourg in France. He completed his PhD in Canon Law in Ottawa, Canada in 2009 with a thesis in Oriental Law entitled "The juridical situation of the Maronite community in Montreal." In 2012, he decided to top his education with an MBA degree from HEC Montreal.

Father Hachem has held numerous positions on both the national and international levels. In Dakar, Senegal, he served as Director of School Notre Dame de Liban from 1998 till 1999. In Suresnes, France, he served as Director of «Arabic School» and «Spiritual Center for Lebanese Community» from 1999 till 2000. Then, between 2004 and 2010, he was the Superior of the Monastery of Saint Anthony the Great in Montreal, Canada. In 2010, he came back to Lebanon and served as Superior of

the Monastery and Saint Antoine Hospital in Beit Chabab, Lebanon until 2013. Father Hachem has also held several key academic positions at USEK where in 2013, he was appointed Dean of the School of Law, then Vice President for Community Life in 2016. In 2019 he was named President of the University.

Former Presidents



Fr. Georges Hobeika 2016-2019



Fr. Hady Mahfouz 2007-2016



Fr. Antoine Al Ahmar 2004-2007



Fr. Karam Rizk 2001-2004



Fr. Joseph Mouannes 1998-2001



Fr. Antoine Khalife 1995-1998



Fr. Elias Khalife 1992-1995



Fr. Louis Hage 1986-1992



Fr. Jean Tabet 1980-1986



Fr. Pierre Azzi 1974-1980



Fr. Etienne Sacre 1968-1974



Fr. Pierre Azzi 1964-1968



Fr. Gerges Abou Saber 1961-1964

Academic and Research Council



Fr. Talal Hachem, PHD President of the Holy Spirit University of Kaslik (USEK)



Fr. Karam Rizk, PHD Senior Vice-President



Fr. Georges Azzi, PHD Vice President for Finance



Fr. Edward Azzi, PHD Vice President for Community Life



Joseph Saliba, PHD Provost (by Interim)



Rima Mattar, PHD DP for International Affairs & **Global Initiatives**



Céline Baaklini, PHD **DP** for Students



Fr. Antoine Tahan, PHD **DP for Public Relations**



Br. Elie Saad DP for Information Technology



Fr. Elias Hanna, PHD Theology



Pierre Khoury Edde, MD Dean of the School of Music & Performing Arts



Political Sciences



Pascal Damien, ENG Dean of the Faculty of Arts & Sciences



Danielle Khalife, PHD School



Fr. Miled Tarabay, PHD Dean Of the School of Music & Performing Arts



Zafer Sleiman Dean of the Pontifical School of Dean of the School of Law and Dean of the USEK Business Dean of the School of Architecture and Design



Ranya Salameh, PHD Dean of the Doctoral College



Walid Hleihel, PHD DP for Research



Joseph Al Assad, PHD Dean of the School of Engineering



Fr. Joseph Moukarzel, PHD University Libarian



Ghada Karam, PHD Faculty Member



Samar Azzi, PHD Faculty Member

Students

Applications and Admissions

In Fall 2021-2022, USEK received **2,991** individual applicants, out of which **2,321** were accepted and **1,857** were enrolled.

According to USEK Rules and Regulations, an applicant can select up to three majors. Thus, each choice is considered as an application.

Applications by Academic Unit - Fall 2021-2022

| Faculty/School | Received Applications | Accepted Applications | Acceptance Rate* | Enrolled Applicants | Yield Rate ^{**} |
|-----------------------------------|--------------------------|--------------------------|---------------------|------------------------|-----------------------------|
| Faculty of Arts and Sciences | 1463 | 1068 | 73% | 607 | 57% |
| Pontifical School of Theology | 46 | 45 | 98% | 44 | 98% |
| School of Architecture and Design | 634 | 507 | 80% | 328 | 65% |
| Business School | 1242 | 856 | 69% | 394 | 46% |
| School of Engineering | 801 | 450 | 56% | 210 | 47% |
| School of Law and Political | 417 | 333 | 80% | 195 | 59% |
| School of Medicine and Medical | 379 | 138 | 36% | 104 | 75% |
| Sciences | | | | | |
| Total | 4982 | 3397 | 68% | 1882 | 55% |

* The acceptance rate is the percentage of accepted applications compared to the number of received applications

** The yield rate is the percentage of applicants who enrolled compared to the number of accepted applications

Applications by Level

| Level | Received | Accepted | Acceptance | Enrolled | Yield |
|---------------|--------------|--------------|------------|------------|--------|
| | Applications | Applications | Rate* | Applicants | Rate** |
| Undergraduate | 3965 | 2709 | 68% | 1354 | 50% |
| Graduate | 883 | 636 | 72% | 486 | 76% |
| Doctoral | 134 | 52 | 39% | 42 | 81% |
| Total | 4982 | 3397 | 68% | 1882 | 55% |

* The acceptance rate is the percentage of accepted applications compared to the number of received applications

** The yield rate is the percentage of applicants who enrolled compared to the number of accepted applications

Applications by Program

| Program | Received Applications | Accepted Applications | Enrolled Applicants |
|--|--------------------------|--------------------------|------------------------|
| Faculty of Arts and Sciences | | | |
| Freshman Program | 12 | 12 | 9 |
| Bachelor of Arts in Cinema and Television | 77 | 56 | 30 |
| Bachelor of Arts in Conservation, Restoration of Cultural Properties and Sacred Art | 4 | 4 | 1 |
| Bachelor of Arts in Education | 26 | 20 | 15 |
| Bachelor of Arts in English Language and Literature | 16 | 8 | |
| Bachelor of Arts in French Language and Literature | 9 | 6 | |

| Bachelor of Arts in Higher and Specialized Music Education | 12 | 1 | |
|--|-----|-----|-----|
| Bachelor of Arts in Journalism and Communication | 40 | 28 | 10 |
| Bachelor of Arts in Modern Languages and Translation | 56 | 36 | 20 |
| Bachelor of Arts in Music | 46 | 32 | 14 |
| Bachelor of Arts in Performing Arts | 29 | 22 | 12 |
| Bachelor of Arts in Philosophy | 8 | 6 | 3 |
| Bachelor of Arts in Psychology | 145 | 117 | 63 |
| Bachelor of Arts in Social Sciences | 19 | 13 | 4 |
| Bachelor of Science in Actuarial and Financial Mathematics | 26 | 17 | 7 |
| Bachelor of Science in Biochemistry | 123 | 87 | 45 |
| Bachelor of Science in Biology | 119 | 81 | 40 |
| Bachelor of Science in Chemistry | 16 | 8 | 3 |
| Bachelor of Science in Computer Science | 235 | 176 | 124 |
| Bachelor of Science in Human Nutrition and Dietetics | 89 | 67 | 33 |
| Bachelor of Science in Information Technology | 38 | 28 | 8 |
| Teaching Diploma in Education | 28 | 21 | 18 |
| Diploma in Interpretation | 6 | 4 | 3 |
| Master of Arts in Cinema and Television | 6 | 6 | 6 |
| Master of Arts in Education | 52 | 29 | 18 |
| Master of Arts in E-Journalism and E-communication | 4 | | |
| Master of Arts in English Language and Literature | 1 | 1 | |
| Master of Arts in Music | 8 | 8 | 4 |
| Master of Arts in Performing Arts | 2 | 2 | 1 |
| Master of Arts in Philosophy | 5 | 5 | 3 |
| Master of Arts in Psychology | 45 | 38 | 29 |
| Master of Arts in Social Sciences | 3 | 1 | |
| Master of Arts in Translation | 13 | 12 | 8 |
| Master of Science in Actuarial and Financial Mathematics | 9 | 9 | 9 |
| Master of Science in Biochemistry | 28 | 24 | 18 |
| Master of Science in Biology | 20 | 17 | 7 |
| Master of Science in Chemistry | 3 | 3 | |
| Master of Science in Cybersecurity and Cyberdefense | 14 | 7 | |
| Master of Science in Neuroscience and Biotechnology | 19 | 14 | 8 |
| Master of Science in Nutrition | 18 | 17 | 16 |
| Ph.D. in Agriculture and Food Sciences | 2 | 2 | 1 |
| Ph.D. in Arabic Language and Literature | 1 | 1 | 1 |
| Ph.D. in Chemistry | 6 | 4 | |
| Ph.D. in Education Sciences | 2 | 2 | 1 |
| Ph.D. in English Language and Literature | 3 | 3 | 3 |
| Ph.D. in History | 1 | | |
| Ph.D. in Language Sciences - Traductology | 1 | | |
| Ph.D. in Life and Earth Sciences | 2 | 2 | 1 |
| PH.D. in Music | 5 | 4 | 4 |
| Ph.D. in Psychology | 3 | 1 | 1 |
| Ph.D. in Social Sciences | 7 | 5 | 5 |
| Ph.D. in Theater | 1 | 1 | 1 |

| Pontifical School of Theology | | | |
|--|-----------|-----------|-----------|
| Bachelor of Arts in Theology | 27 | 26 | 25 |
| Master of Arts in Theology | 17 | 17 | 17 |
| Ph.D. in Theology | 2 | 2 | 2 |
| School of Architecture and Design | | | |
| Bachelor of Arts in Communication and Visual Arts | 154 | 121 | 53 |
| Bachelor of Arts in Design and Applied Arts | 110 | 91 | 44 |
| Bachelor of Arts in Digital Media | 47 | 31 | 18 |
| Bachelor of Science in Architectural Studies | 146 | 93 | 69 |
| Master in Architecture | 125 | 124 | 108 |
| Master in Interior Architecture | 35 | 34 | 28 |
| Master of Arts in Communication and Visual Arts | 5 | 4 | 3 |
| Master of Arts in Contemporary Arts | 10 | 7 | 4 |
| Master of Arts in Digital Media | 2 | 2 | 1 |
| School of Business | | | |
| Bachelor of Business Administration - Audit | 147 | 115 | 47 |
| Bachelor of Business Administration - Business Computing | 50 | 37 | 13 |
| Bachelor of Business Administration - Finance | 243 | 185 | 79 |
| Bachelor of Business Administration - Hotel Management | 90 | 65 | 28 |
| Bachelor of Business Administration - Management & | 185 | 149 | 65 |
| Entrepreneurship | 214 | 140 | ГС |
| Bachelor of Business Administration - Marketing | 214 44 | 149 32 | 56 11 |
| Bachelor of Business Administration - Transport and Logistics | 13 | 2 | 11 |
| EMBA in Digital Management Master of Business Administration - Audit | 47 | 36 | 29 |
| Master of Business Administration - Audit Master of Business Administration - Finance | 50 | 28 | 23 |
| Master of Business Administration - Financial Engineering | 43 | 14 | 10 |
| Master of Business Administration - Financial Engineering Master of Business Administration - Human Resources | 17 | 74 | 10 |
| Master of Business Administration - Management and | 20 | | |
| International Affairs | 20 | | |
| Master of Business Administration - Marketing | 73 | 44 | 34 |
| Ph.D. in Business Administration | 6 | | |
| School of Engineering | | | |
| Bachelor of Engineering in Biomedical Engineering | 98 | 49 | 20 |
| Bachelor of Engineering in Chemical Engineering | 72 | 36 | 17 |
| Bachelor of Engineering in Civil Engineering | 75 | 41 | 15 |
| Bachelor of Engineering in Computer Engineering | 111 | 57 | 26 |
| Bachelor of Engineering in Electrical and Electronics | 75 | 42 | 15 |
| Engineering | | | |
| Bachelor of Engineering in Mechanical Engineering | 162 | 93 | 45 |
| Bachelor of Engineering in Telecommunications Engineering | 41 | 17 | 3 |
| Bachelor of Science in Engineering Sciences - Food Engineering | 51 | 35 | 15 |
| Engineering Diploma in Agricultural Engineering | 93 | 66 | 46 |
| Master of Science in Biomedical Engineering | 3 | 1 | |
| Master of Science in Civil Engineering | 3 | 2 | 2 |
| Master of Science in Computer Engineering | 1 | | |

| Master of Science in Electrical and Electronics Engineering | 4 | 2 | 2 |
|---|------|------|------|
| Master of Science in Mechanical Engineering | 4 | 1 | 1 |
| Master of Science in Food Engineering | 8 | 8 | 3 |
| School of Law and Political Sciences | | | |
| Bachelor of Arts in International Relations | 42 | 32 | 15 |
| Bachelor of Arts in Political Sciences | 36 | 29 | 7 |
| Law Degree | 224 | 191 | 113 |
| Master of Arts in Diplomacy and International Security | 32 | 26 | 20 |
| Master of Laws in Business Law | 37 | 25 | 17 |
| Master of Laws in International Contracts | 16 | | |
| Master of Laws in Private Law | 29 | 29 | 22 |
| PH.D. in Law | 1 | 1 | 1 |
| School of Medicine and Medical Sciences | | | |
| Bachelor of Science in Nursing Sciences | 67 | 45 | 18 |
| Bachelor of Sciences in Health Fundamental Sciences | 188 | 36 | 32 |
| Doctorate of Medicine | 33 | 33 | 33 |
| Diploma of Specialized Studies | 91 | 24 | 21 |
| Total | 4982 | 3397 | 1882 |

Registered Students

Registration by Academic Unit

| Academic Unit | Fall 2021-20 |)22 | Spring 2021-2 | 2022 |
|--|-----------------|--------|-----------------|--------|
| | Nb. of Students | Ratio* | Nb. of Students | Ratio* |
| Faculty of Arts and Sciences | 1643 | 25.26% | 1805 | 27.03% |
| Pontifical School of Theology | 191 | 2.94% | 183 | 2.74% |
| School of Architecture and Design | 1049 | 16.13% | 1025 | 15.35% |
| Business School | 1255 | 19.30% | 1285 | 19.24% |
| School of Engineering | 862 | 13.25% | 803 | 12.02% |
| School of Law and Political Sciences | 635 | 9.76% | 615 | 9.21% |
| School of Medicine and Medical Sciences | 512 | 7.87% | 505 | 7.56% |
| USEK Continuing Learning Center | 75 | 1.15% | 88 | 1.32% |
| Continuing Education: Letters, Music, Theology | 282 | 4.34% | 369 | 5.53% |
| and others | | | | |
| Total | 6504 | 100% | 6678 | 100% |

*ratio compared to student population

Enrollment Trend

| Academic Unit | Fall 2018 | Fall 2019 | Fall 2020 | Fall 2021 |
|---|-----------|-----------|-----------|-----------|
| | | | | |
| Faculty of Arts and Sciences | 1312 | 1479 | 1411 | 1643 |
| Pontifical School of Theology | 220 | 194 | 230 | 191 |
| School of Architecture and Design | 1777 | 1485 | 1163 | 1049 |
| Business School | 1250 | 1235 | 1142 | 1255 |
| School of Engineering | 978 | 904 | 848 | 862 |
| School of Law and Political Sciences | 497 | 526 | 553 | 635 |
| School of Medicine and Medical Sciences | 409 | 458 | 492 | 512 |
| USEK Continuing Learning Center | 64 | 50 | 42 | 75 |
| Continuing Education: Letters, Music, Theology and others | 571 | 559 | 371 | 282 |
| Total | 7209 | 6896 | 6252 | 6504 |

Registration by Level

| Level | Fall 2021-2022 | | Spring 2021-2022 | | |
|----------------------|-----------------|--------|------------------|--------|--|
| | Nb. Of Students | Ratio* | Nb. Of Students | Ratio* | |
| Undergraduate | 4543 | 70% | 4607 | 69% | |
| Graduate | 1390 | 21% | 1414 | 21% | |
| Doctoral | 194 | 3% | 198 | 3% | |
| Continuing Education | 377 | 6% | 462 | 7% | |
| Total | 6504 | 100% | 6681 | 100% | |

*ratio compared to student population

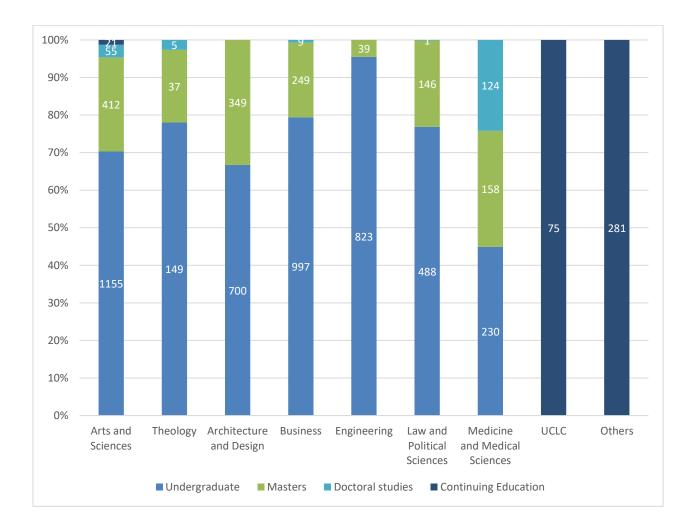
Registration by Campus / RUC

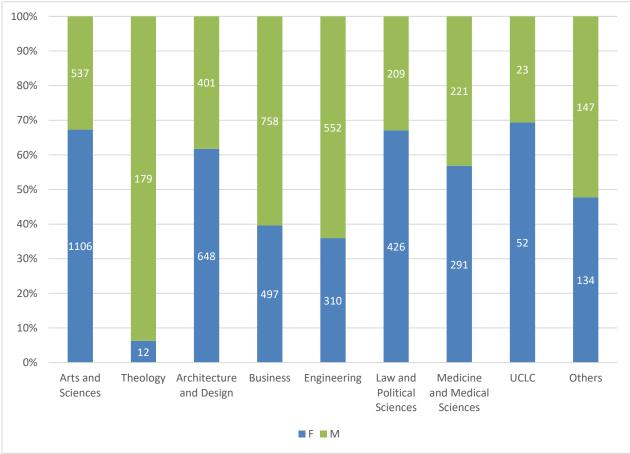
| Campus / RUC | Fall 2021-2022 | Spring 2021-2022 |
|---------------|----------------|------------------|
| Campus Kaslik | 6200 | 6404 |
| RUC Zahle | 252 | 232 |
| RUC Chekka | 39 | 34 |
| RUC Rmeich | 13 | 11 |
| Grand Total | 6504 | 6681 |

Registration by Academic Unit and Level

Fall 2021-2022

| Unit | Undergraduate | Masters | Doctoral studies | Continuing Education |
|-------------------------------|---------------|---------|------------------|-------------------------|
| Arts and Sciences | 1155 | 412 | 55 | 21 |
| Theology | 149 | 37 | 5 | |
| Architecture and Design | 700 | 349 | | |
| Business | 997 | 249 | 9 | |
| Engineering | 823 | 39 | | |
| Law and Political Sciences | 488 | 146 | 1 | |
| Medicine and Medical Sciences | 230 | 158 | 124 | |
| UCLC | | | | 75 |
| Others | | | | 281 |
| Free Listeners | 1 | | | |





Registration by Academic Unit and Gender

Fall 2021-2022

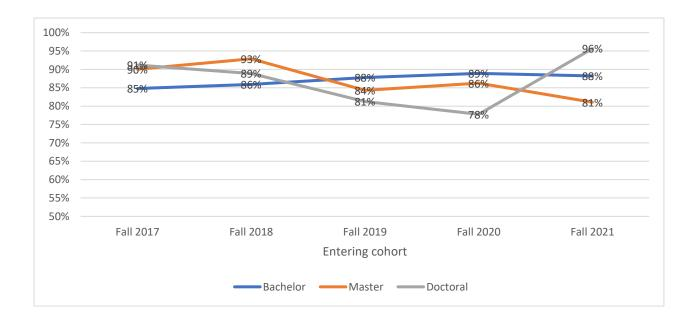
Registration by Program

| Program | Level* | Kaslik | Zahle | Chekka | Rmeich | Total |
|--|------------|--------|-------|--------|--------|-------|
| Faculty of Art | s and Scie | nces | | | | |
| Freshman Program | C1 | 13 | | | | 13 |
| Bachelor of Arts in Arabic Language and Literature | C1 | 5 | | | | 5 |
| Bachelor of Arts in Cinema and Television | C1 | 94 | | | | 94 |
| Bachelor of Arts in Conservation, Restoration of Cultural Properties and Sacred Art | C1 | 10 | | | | 10 |
| Bachelor of Arts in Education | C1 | 43 | 10 | | | 53 |
| Bachelor of Arts in English Language and Literature | C1 | 10 | | | | 10 |
| Bachelor of Arts in French Language and Literature | C1 | 2 | | | | 2 |
| Bachelor of Arts in Higher and Specialized Music Education | C1 | 4 | | | | 4 |
| Bachelor of Arts in Journalism and Communication | C1 | 30 | | | | 30 |
| Bachelor of Arts in Liturgy | C1 | 1 | | | | 1 |
| Bachelor of Arts in Modern Languages and Translation | C1 | 64 | | | | 64 |
| Bachelor of Arts in Music | C1 | 59 | | | | 59 |
| Bachelor of Arts in Performing Arts | C1 | 21 | | | | 21 |
| Bachelor of Arts in Philosophy | C1 | 7 | | | | 7 |

| Bachelor of Arts in Psychology | C1 | 168 | | 168 |
|---|----|-----|----|-----|
| Bachelor of Arts in Social Sciences | C1 | 13 | | 13 |
| Bachelor of Science in Actuarial and Financial Mathematics | C1 | 41 | | 41 |
| Bachelor of Science in Biochemistry | C1 | 80 | 12 | 92 |
| Bachelor of Science in Biology | C1 | 77 | | 77 |
| Bachelor of Science in Chemistry | C1 | 12 | | 12 |
| Bachelor of Science in Computer Science | C1 | 196 | 21 | 217 |
| Bachelor of Science in Human Nutrition and Dietetics | C1 | 102 | 9 | 112 |
| Bachelor of Science in Information Technology | C1 | 27 | | 27 |
| Teaching Diploma in Education | C1 | 24 | | 24 |
| Diploma in Interpretation | C2 | 7 | | 7 |
| Master of Arts in Arabic Language and Literature | C2 | 2 | | 2 |
| Master of Arts in Cinema and Television | C2 | 22 | | 22 |
| Master of Arts in Conservation, Restoration of | C2 | 2 | | 2 |
| Cultural Properties and Sacred Art | CZ | 2 | | Z |
| Master of Arts in Education | C2 | 51 | | 51 |
| Master of Arts in E-Journalism and E-communication | C2 | 2 | | 2 |
| Master of Arts in English Language and Literature | C2 | 3 | | 3 |
| Master of Arts in French Language and Literature | C2 | 2 | | 2 |
| Master of Arts in Intervention and Social Work | C2 | 3 | | 3 |
| Master of Arts in Journalism and Communication | C2 | 3 | | 3 |
| Master of Arts in Music | C2 | 18 | | 18 |
| Master of Arts in Performing Arts | C2 | 11 | | 11 |
| Master of Arts in Philosophy | C2 | 8 | | 8 |
| Master of Arts in Psychology | C2 | 95 | | 95 |
| Master of Arts in Translation | C2 | 20 | | 20 |
| Master of Science in Actuarial and Financial Mathematics | C2 | 23 | | 23 |
| Master of Science in Biochemistry | C2 | 48 | | 48 |
| Master of Science in Biology | C2 | 20 | | 20 |
| Master of Science in Cybersecurity and Cyberdefense | C2 | 11 | | 11 |
| Master of Science in Environmental Technologies | C2 | 3 | | 3 |
| Master of Science in Neuroscience and Biotechnology | C2 | 13 | | 13 |
| Master of Science in Nutrition | C2 | 45 | | 45 |
| Ph.D. in Agriculture and Food Sciences | C3 | 12 | | 12 |
| Ph.D. in Arabic Language and Literature | C3 | 2 | | 2 |
| Ph.D. in Chemistry | C3 | 3 | | 3 |
| Ph.D. in Education Sciences | C3 | 3 | | 3 |
| Ph.D. in English Language and Literature | C3 | 4 | | 4 |
| Ph.D. in French Language and Literature | C3 | 2 | | 2 |
| Ph.D. in History | C3 | 5 | | 5 |
| Ph.D. in Language Sciences - Traductology | C3 | 2 | | 2 |
| Ph.D. in Life and Earth Sciences | C3 | 4 | | 4 |
| PH.D. in Music | C3 | 6 | | 6 |
| Ph.D. in Philosophy | C3 | 1 | | 1 |
| Ph.D. in Psychology | C3 | 4 | | 4 |

| Ph.D. in Social Sciences | C3 | 5 | | | | 5 |
|---|-----------|----------|----|-----|---|-----|
| Ph.D. in Theater | C3 | 1 | | | | 1 |
| Ph.D. in Visual Arts | C3 | 1 | | | | 1 |
| Continuing Education - Nutrition | FC | 10 | 3 | | | 13 |
| Continuing Education- Psychology | FC | 8 | | | | 8 |
| Pontifical Scho | ol of The | eology | I | | | |
| Bachelor of Arts in Theology | C1 | 149 | | | | 149 |
| Master of Arts in Theology | C2 | 37 | | | | 37 |
| Ph.D. in Theology | C3 | 5 | | | | 5 |
| School of Archite | cture an | d Design | I | | | |
| Bachelor of Arts in Communication and Visual Arts | C1 | 134 | 11 | | | 145 |
| Bachelor of Arts in Design and Applied Arts | C1 | 137 | 18 | 6 | | 161 |
| Bachelor of Arts in Digital Media | C1 | 58 | | | | 58 |
| Bachelor of Science in Architectural Studies | C1 | 290 | 32 | 14 | | 336 |
| Master in Architecture | C2 | 250 | 52 | ± . | | 252 |
| Master in Interior Architecture | C2 | 71 | | | | 71 |
| Master of Arts in Communication and Visual Arts | C2 | 9 | | | | 9 |
| Master of Arts in Contemporary Arts | C2 | 16 | | | | 16 |
| Master of Arts in Digital Media | C2 | 10 | | | | 10 |
| School of | - | | | | | T |
| Bachelor of Business Administration - Audit | C1 | s 174 | 35 | 9 | | 218 |
| Bachelor of Business Administration - Audit | CI | 1/4 | 55 | 9 | | 210 |
| Computing | C1 | 30 | | | 3 | 33 |
| Bachelor of Business Administration - Finance | C1 | 218 | 27 | 6 | 6 | 257 |
| Bachelor of Business Administration - Hotel | 01 | 210 | 27 | 0 | 0 | 237 |
| Management | C1 | 53 | | | | 53 |
| Bachelor of Business Administration - Management | C1 | 116 | 1 | 2 | 4 | 123 |
| Bachelor of Business Administration - Management & | | | | | | |
| Entrepreneurship | C1 | 108 | 1 | 1 | | 110 |
| Bachelor of Business Administration - Marketing | C1 | 136 | 1 | 1 | | 138 |
| Bachelor of Business Administration - Transport and | | | | | | |
| Logistics | C1 | 65 | | | | 65 |
| EMBA in Digital Management | C2 | 1 | | | | 1 |
| Master of Business Administration - Audit | C2 | 69 | | | | 69 |
| Master of Business Administration - Finance | C2 | 57 | | | | 57 |
| Master of Business Administration - Financial | | | | | | |
| Engineering | C2 | 32 | | | | 32 |
| Master of Business Administration - Human | | | | | | |
| Resources | C2 | 6 | | | | 6 |
| Master of Business Administration - Management | | | | | | |
| and International Affairs | C2 | 17 | | | | 17 |
| Master of Business Administration - Marketing | C2 | 67 | | | | 67 |
| Ph.D. in Business Administration | C3 | 9 | | | | 9 |
| School of E | - | | | 1 | 1 | |
| Bachelor of Engineering in Biomedical Engineering | C1 | 63 | | | | 63 |
| Bachelor of Engineering in Chemical Engineering | C1 | 87 | | | | 87 |
| Bachelor of Engineering in Civil Engineering | C1 | 85 | 5 | | | 90 |

| Total | | 6200 | 252 | 39 | 13 | 6504 |
|--|------------|--------------|----------|---------|----|------|
| Free Listener | C1 | 1 | | | | 1 |
| Pastoral Year | FC | 3 | | | | 3 |
| Online Courses- Religious Sciences | FC | 56 | | | | 56 |
| Diploma in Liturgy | FC | 1 | | | | 1 |
| Continuing Education - Theology | FC | 35 | | | | 35 |
| Continuing Education - Music | FC | 179 | | | | 179 |
| Continuing Education - Languages | FC | 7 | | | | 7 |
| Centers for Language, Religious Stu | dies and 1 | Theology a | nd Music | Academy | / | |
| Continuing Education | FC | 75 | | | | 75 |
| USEK Continuir | ig Learnir | ng Center | | | | |
| Diploma of Specialized Studies | C3 | 124 | | | | 124 |
| Doctorate of Medicine | C2 | 158 | | | | 158 |
| Bachelor of Sciences in Health Fundamental Sciences | C1 | 146 | | | | 146 |
| Bachelor of Science in Nursing Sciences | C1 | 84 | | | | 84 |
| School of Medicine | and Med | lical Scienc | ces | | | |
| PH.D. in Law | C3 | 1 | | | | 1 |
| Master of Laws in Private Law | C2 | 53 | | | | 53 |
| Master of Laws in International Contracts | C2 | 1 | | | | 1 |
| Master of Laws in Business Law | C2 | 41 | | | | 41 |
| Master of Arts in Middle Eastern Studies | C2 | 2 | | | | 2 |
| Security | C2 | 45 | | | | 45 |
| Master of Arts in Diplomacy and International | | | | | | |
| Master of Arts in Criminology | C2 | 4 | | | | 4 |
| Law Degree | C1 | 374 | 54 | | | 428 |
| Bachelor of Arts in Political Sciences | C1 | 20 | | | | 20 |
| Bachelor of Arts in International Relations | C1 | 40 | | | | 40 |
| School of Law ar | | | | | | |
| Master of Science in Petroleum Engineering | C2 | 2 | | | | 2 |
| Master of Science in Food Engineering | C2 | 29 | | | | 29 |
| Master of Science in Enology | C2 | 2 | | | | 2 |
| Engineering | C2 | 2 | | | | 2 |
| Master of Science in Electrical and Electronics | | | | | | |
| Master of Science in Mechanical Engineering | C2 | 1 | | | | 1 |
| Master of Science in Civil Engineering | C2 | 2 | | | | 2 |
| Master of Science in Biomedical Engineering | C2 | 1 | | | | 1 |
| Engineering Diploma in Agricultural Engineering | C1 | 193 | | | | 193 |
| Engineering | C1 | 58 | | | | 58 |
| Bachelor of Science in Engineering Sciences - Food | | 52 | | | | 52 |
| Bachelor of Engineering in Telecommunications Engineering | C1 | 32 | | | | 32 |
| Bachelor of Engineering in Mechanical Engineering | C1 | 159 | 12 | | | 170 |
| Engineering | C1 | 51 | 10 | | | 51 |
| | C1 | F 4 | | | | 54 |
| Bachelor of Engineering in Electrical and Electronics | | | | | | |



Retention and Graduation

Overall First Year Retention Rate

First Year Retention by Unit

Undergraduate Students

The yearly retention rate by unit is the percentage of first-time undergraduate students who are registered in a specific unit for Fall 2020-2021 term following their first enrollment in the same unit in Fall 2021-2022.

| Unit | Fall 2021 | Fall 2022 | Rate |
|---|-----------|-----------|------|
| Faculty of Arts and Sciences | 430 | 356 | 83% |
| Pontifical Faculty of Theology | 24 | 21 | 88% |
| School of Architecture and Design | 180 | 153 | 85% |
| USEK Business School | 305 | 246 | 81% |
| School of Engineering | 204 | 173 | 85% |
| School of Law and Political Sciences | 139 | 96 | 69% |
| School of Medicine and Medical Sciences | 52 | 49 | 94% |

First Year Retention by Program

Undergraduate Students

The yearly retention rate by unit is the percentage of first-time undergraduate students who are registered in a specific program for Fall 2021-2022 term following their first enrollment in the same program in Fall 2020-2021.

| Program | Fall 2021 | Fall 2022 | Rate |
|--|-----------|-----------|------|
| Faculty of Arts and Scie | ences | | |
| Bachelor of Arts in Cinema and Television | 31 | 28 | 90% |
| Bachelor of Arts in Conservation, Restoration of Cultural | | | |
| Properties and Sacred Art | 1 | 1 | 100% |
| Bachelor of Arts in Education | 13 | 12 | 92% |
| Bachelor of Arts in Journalism and Communication | 10 | 8 | 80% |
| Bachelor of Arts in Modern Languages and Translation | 18 | 16 | 89% |
| Bachelor of Arts in Music | 14 | 13 | 93% |
| Bachelor of Arts in Performing Arts | 12 | 5 | 42% |
| Bachelor of Arts in Philosophy | 3 | 2 | 67% |
| Bachelor of Arts in Psychology | 64 | 58 | 91% |
| Bachelor of Arts in Social Sciences | 4 | 4 | 100% |
| Bachelor of Science in Actuarial and Financial Mathematics | 7 | 6 | 86% |
| Bachelor of Science in Biochemistry | 45 | 41 | 91% |
| Bachelor of Science in Biology | 39 | 28 | 72% |
| Bachelor of Science in Chemistry | 3 | 2 | 67% |
| Bachelor of Science in Computer Science | 125 | 86 | 69% |
| Bachelor of Science in Human Nutrition and Dietetics | 33 | 30 | 91% |
| Bachelor of Science in Information Technology | 8 | 5 | 63% |
| Pontifical Faculty of The | ology | | |
| Bachelor of Arts in Theology | 24 | 21 | 88% |
| School of Architecture and | l Design | | |
| Bachelor of Arts in Communication and Visual Arts | 50 | 42 | 84% |
| Bachelor of Arts in Design and Applied Arts | 44 | 33 | 75% |
| Bachelor of Arts in Digital Media | 18 | 15 | 83% |
| Bachelor of Science in Architectural Studies | 68 | 56 | 82% |
| School of Engineeri | ng | | |
| Bachelor of Engineering in Biomedical Engineering | 20 | 17 | 85% |
| Bachelor of Engineering in Chemical Engineering | 17 | 13 | 76% |
| Bachelor of Engineering in Civil Engineering | 16 | 12 | 75% |
| Bachelor of Engineering in Computer Engineering | 27 | 24 | 89% |
| Bachelor of Engineering in Electrical & Electronics Eng. | 15 | 12 | 80% |
| Bachelor of Engineering in Mechanical Engineering | 46 | 37 | 80% |
| Bachelor of Engineering in Telecommunications Engineering | 3 | 3 | 100% |
| Bachelor of Science in Engineering Sciences - Food | | | |
| Engineering | 15 | 14 | 93% |
| Engineering Diploma in Agricultural Engineering | 45 | 39 | 87% |
| School of Law and Political | Sciences | | |

| Law Degree | 117 | 78 | 67% | | |
|--|--------------|------|-----|--|--|
| Bachelor of Arts in International Relations | 15 | 12 | 80% | | |
| Bachelor of Arts in Political Sciences | 7 | 5 | 71% | | |
| School of Medicine and Medi | cal Sciences | | | | |
| Bachelor of Science in Nursing Sciences | 20 | 18 | 90% | | |
| Bachelor of Sciences in Health Fundamental Sciences | 32 | 31 | 97% | | |
| Business School | | | | | |
| Bachelor of Business Administration - Audit | 49 | 38 | 78% | | |
| Bachelor of Business Administration - Business Computing | 14 | 6 | 43% | | |
| Bachelor of Business Administration - Finance | 80 | 62 | 77% | | |
| Bachelor of Business Administration - Hotel Management | 28 | 24 | 86% | | |
| Bachelor of Business Administration - Management & | | | | | |
| Entrepreneurship | 65 | 51 | 78% | | |
| Bachelor of Business Administration - Marketing | 57 | 41 | 72% | | |
| Bachelor of Business Administration - Transport and | | | | | |
| Logistics | 12 | 11 | 92% | | |
| Total | 1334 | 1060 | 79% | | |

Graduates by Academic Unit

| Unit | Undergraduate | Graduate | Doctoral | Total |
|---|---------------|----------|----------|-------|
| Faculty of Arts and Sciences | 241 | 99 | 12 | 352 |
| Pontifical School of Theology | 29 | 4 | | 33 |
| School of Architecture and Design | 200 | 141 | | 341 |
| Business School | 209 | 58 | 2 | 269 |
| School of Engineering | 158 | 17 | | 175 |
| School of Law and Political Sciences | 67 | 20 | | 87 |
| School of Medicine and Medical Sciences | 72 | 43 | 24 | 139 |
| Total | 976 | 382 | 38 | 1396 |

Honors List by Academic Unit

| Unit | Honors | Distinction | High Distinction | Total |
|---|--------|-------------|------------------|-------|
| Faculty of Arts and Sciences | 41 | 35 | 6 | 82 |
| Pontifical School of Theology | 2 | 2 | 2 | 6 |
| School of Architecture and Design | 16 | 3 | | 19 |
| Business School | 7 | 4 | 3 | 14 |
| School of Engineering | 17 | 9 | 6 | 32 |
| School of Law and Political Sciences | 8 | 1 | | 9 |
| School of Medicine and Medical Sciences | 19 | 6 | 3 | 28 |
| Total | 110 | 60 | 20 | 190 |

Graduates by Program

| Program | Level | Total of Graduates |
|--|-------|-----------------------|
| Faculty of Arts and Sciences | | 352 |
| Freshman Program | C1 | 3 |
| Bachelor of Arts in Arabic Language and Literature | C1 | 2 |
| Bachelor of Arts in Cinema and Television | C1 | 20 |
| Bachelor of Arts in Conservation, Restoration of Cultural Properties and Sacred Art | C1 | 6 |
| Bachelor of Arts in Education | C1 | 17 |
| Bachelor of Arts in English Language and Literature | C1 | 5 |
| Bachelor of Arts in French Language and Literature | C1 | 1 |
| Bachelor of Arts in Journalism and Communication | C1 | 8 |
| Bachelor of Arts in Higher and Specialized Music Education | C1 | 3 |
| Bachelor of Arts in Modern Languages and Translation | C1 | 15 |
| Bachelor of Arts in Music | C1 | 10 |
| Bachelor of Arts in Performing Arts | C1 | 1 |
| Bachelor of Arts in Philosophy | C1 | 1 |
| Bachelor of Arts in Psychology | C1 | 22 |
| Bachelor of Arts in Social Sciences | C1 | 8 |
| Bachelor of Science in Actuarial and Financial Mathematics | C1 | 17 |
| Bachelor of Science in Biochemistry | C1 | 18 |
| Bachelor of Science in Biology | C1 | 10 |
| Bachelor of Science in Chemistry | C1 | 3 |
| Bachelor of Science in Computer Science | C1 | 17 |
| Bachelor of Science in Human Nutrition and Dietetics | C1 | 28 |
| Bachelor of Science in Information Technology | C1 | 5 |
| Teaching Diploma | C1 | 21 |
| Diploma in Interpretation | C2 | 4 |
| Master of Arts in Arabic Language and Literature | C2 | 2 |
| Master of Arts in Cinema and Television | C2 | 6 |
| Master of Arts in Conservation, Restoration of Cultural Properties and Sacred Art | C2 | 2 |
| Master of Arts in Education | C2 | 14 |
| Master of Arts in E-Journalism and E-Communication | C2 | 1 |
| Master of Arts in Intervention and Social work | C2 | 1 |
| Master of Arts in Journalism and Communication | C2 | 1 |
| Master of Arts in Music | C2 | 1 |
| Master of Arts in Performing Arts | C2 | 4 |
| Master of Arts in Philosophy | C2 | 1 |
| Master of Arts in Psychology | C2 | 22 |
| Master of Arts in Translation | C2 | 2 |
| Master of Science in Actuarial and Financial Mathematics | C2 | 4 |
| Master of Science in Biochemistry | C2 | 14 |
| Master of Science in Biology | C2 | 6 |
| Master of Science in Neuroscience and Biotechnology | C2 | 1 |

| Program | Level | Total of Graduates |
|---|-------|-----------------------|
| Master of Science in Nutrition | | 13 |
| Ph.D. in French Language and Literature | | 1 |
| Ph.D. in Language Sciences | | 2 |
| Ph.D. in Agriculture and Food Sciences | | 2 |
| Ph.D. in Chemistry | | 1 |
| Ph.D. in Education Sciences | | 1 |
| Ph.D. in English Language and Literature | | 1 |
| Ph.D. in History | | 2 |
| Ph.D. in Music | | 1 |
| Ph.D. in Philosophy | | 1 |
| Business School | | 269 |
| Bachelor of Business Administration - Audit | C1 | 57 |
| Bachelor of Business Administration - Business Computing | C1 | 5 |
| Bachelor of Business Administration - Finance | C1 | 61 |
| Bachelor of Business Administration - Hotel Management | C1 | 5 |
| Bachelor of Business Administration - Management | C1 | 46 |
| Bachelor of Business Administration – Management & Entrepreneurship | C1 | 4 |
| Bachelor of Business Administration - Marketing | C1 | 16 |
| Bachelor of Business Administration - Transport and Logistics | C1 | 15 |
| Master of Business Administration - Audit | C2 | 9 |
| Master of Business Administration - Finance | C2 | 16 |
| Master of Business Administration - Financial Engineering | C2 | 6 |
| Master of Business Administration - Human Resources | C2 | 6 |
| Master of Business Administration - Management and Internal Affairs | C2 | 13 |
| Master of Business Administration - Marketing | C2 | 7 |
| Master of Business Administration in Executive Master Business Adm. | C2 | 1 |
| Ph.D. in Business Administration | C3 | 2 |
| School of Engineering | | 175 |
| Bachelor of Engineering in Biomedical Engineering | C1 | 11 |
| Bachelor of Engineering in Chemical Engineering | C1 | 13 |
| Bachelor of Engineering in Civil Engineering | C1 | 16 |
| Bachelor of Engineering in Computer Engineering | C1 | 4 |
| Bachelor of Engineering in Electrical & Electronic Eng. | C1 | 14 |
| Bachelor of Engineering in Mechanical Engineering | C1 | 26 |
| Bachelor of Engineering in Telecommunications | C1 | 11 |
| Bachelor of Science in Engineering Sciences | C1 | 5 |
| Bachelor of Science in Engineering Sciences – Food Engineering | C1 | 13 |
| Engineering Diploma in Agricultural Engineering | C1 | 45 |
| Master of Science in Petroleum Engineering | C2 | 2 |
| Master of Science in Biomedical Engineering | C2 | 1 |
| Master of Science in Electrical and Electronics Engineering | C2 | 1 |
| Master of Science in Food Engineering | C2 | 11 |
| Master of Science in Enology | C2 | 2 |

| Program | Level | Total of Graduates |
|--|-------|-----------------------|
| School of Law and Political Sciences | | 87 |
| Bachelor of Arts in International Relations | C1 | 5 |
| Bachelor of Arts in Political Sciences | C1 | 1 |
| Law Degree | C1 | 61 |
| Master of Laws in Criminology | C2 | 1 |
| Master of Laws in Business Law | C2 | 5 |
| Master of Laws in Private Law | C2 | 9 |
| Master in Diplomacy and International Security | C2 | 4 |
| Master in Middle Eastern Studies | C2 | 1 |
| School of Architecture and Design | | 341 |
| Bachelor of Arts in Communication and Visual Arts | C1 | 37 |
| Bachelor of Arts in Design and Applied Arts | C1 | 42 |
| Bachelor of Arts in Digital Media | C1 | 11 |
| Bachelor of Science in Architectural Studies | C1 | 109 |
| Master in Architecture | C2 | 108 |
| Master in Interior Architecture | C2 | 28 |
| Master in Communication and Visual Arts | C2 | 2 |
| Master in Contemporary Arts | C2 | 4 |
| School of Medicine and Medical Sciences | | 139 |
| Bachelor of Science in Health Fundamental Sciences | C1 | 56 |
| Bachelor of Science in Nursing Sciences | C1 | 16 |
| Doctorate of Medicine | C2 | 43 |
| Diploma of Specialized Studies | C3 | 24 |
| Pontifical School of Theology | | 33 |
| Bachelor of Arts in Theology | C1 | 29 |
| Master of Arts in Theology | C2 | 4 |

150% Graduation Rate

150% Graduation rate is the percentage of students who have completed their programs (including remedial courses) within 150 percent of normal time of completion.

| Program Category | 2021-2022 |
|-----------------------------|-----------|
| Bachelor - 3 years programs | 66% |
| Bachelor - 4 years programs | 67% |
| Bachelor - 5 years programs | 66% |
| Master Programs | 61% |
| MD program | 100% |
| Doctoral Programs | 48% |

Drop-out Ratio by Academic Unit

The numbers below include undergraduate and master students from Fall 2021 that are not registered in Fall 2022 excluding those who graduated and those who submitted interruption requests.

| Academic Unit | Undergraduate | | | | Master | |
|--------------------------------------|-----------------------------|---------------------|-------|-----------------------------|---------------------|-------|
| | Students on Probation | Total Enrollment | Ratio | Students on Probation | Total Enrollment | Ratio |
| Faculty of Arts and Sciences | 147 | 1155 | 13% | 71 | 412 | 17% |
| Pontifical School of Theology | 23 | 149 | 15% | 19 | 37 | 51% |
| School of Architecture and Design | 66 | 700 | 9% | 40 | 349 | 11% |
| Business School | 145 | 997 | 15% | 71 | 249 | 29% |
| School of Engineering | 33 | 823 | 4% | 4 | 39 | 10% |
| School of Law and Political Sciences | 82 | 488 | 17% | 44 | 146 | 30% |
| School of Medicine and Medical | 4 | 230 | 2% | 2 | 158 | 1% |
| Sciences | | | | | | |
| Total | 500 | 4542 | 11% | 251 | 1390 | 18% |

Probation Rates by Academic Unit

Fall 2021-2022

| Academic Unit | Undergraduate | | | | Master | |
|--------------------------------------|-----------------------------|---------------------|-------|-----------------------------|---------------------|-------|
| | Students on Probation | Total Enrollment | Ratio | Students on Probation | Total Enrollment | Ratio |
| Faculty of Arts and Sciences | 80 | 1155 | 7% | 13 | 412 | 3% |
| Pontifical School of Theology | 2 | 149 | 1% | | 37 | 0% |
| School of Architecture and Design | 21 | 700 | 3% | 10 | 349 | 3% |
| Business School | 124 | 997 | 12% | 24 | 249 | 10% |
| School of Engineering | 40 | 823 | 5% | | 39 | 0% |
| School of Law and Political Sciences | 33 | 488 | 7% | 10 | 146 | 7% |
| School of Medicine and Medical | | | | | | |
| Sciences | | 230 | 0% | 2 | 158 | 1% |
| Total | 300 | 4542 | 7% | 59 | 1390 | 4% |

Undergraduate Program Change Requests

2021-2022

| Program name | Change of Program |
|--|-------------------|
| Faculty of Arts and Sciences | 35 |
| Bachelor of Arts in Arabic Language and Literature | 1 |
| Bachelor of Arts in Cinema and Television | 1 |
| Bachelor of Arts in Education | 1 |
| Bachelor of Arts in Modern Languages and Translation | 1 |
| Bachelor of Arts in Philosophy | 1 |
| Bachelor of Science in Actuarial and Financial Mathematics | 1 |
| Bachelor of Science in Biochemistry | 1 |
| Bachelor of Science in Biology | 11 |
| Bachelor of Science in Computer Science | 7 |
| Bachelor of Science in Human Nutrition and Dietetics | 3 |
| Master in Conservation, Restoration of Cultural Property and Sacred Arts | 1 |
| Master in translation | 1 |
| Master in Psychology | 2 |
| Master in Computer Science | 1 |
| Master in Neuroscience and Biotechnology | 2 |
| Business School | 25 |
| Bachelor of Business Administration - Audit | 4 |
| Bachelor of Business Administration - Business Computing | 1 |
| Bachelor of Business Administration - Finance | 5 |
| Bachelor of Business Administration - Management | 7 |
| Bachelor of Business Administration - Management & Entrepreneurship | 1 |
| Bachelor of Business Administration - Marketing | 4 |
| Master of Business Administration - Audit | 1 |
| Master of Business Administration - Finance | 2 |
| School of Engineering | 16 |
| Bachelor of Engineering in Biomedical Engineering | 2 |
| Bachelor of Engineering in Civil Engineering | 3 |
| Bachelor of Engineering in Computer Engineering | 2 |
| Bachelor of Engineering in Electrical and Electronics Engineering | 1 |
| Bachelor of Engineering in Mechanical Engineering | 7 |
| Bachelor of Science in Engineering Sciences – Food Engineering | 1 |
| Pontifical School of Theology | 2 |
| Bachelor of Arts in Theology | 2 |
| School of Architecture and Design | 11 |
| Bachelor of Arts in Communication and Visual Arts | 1 |
| Bachelor of Arts in Design and Applied Arts | 4 |
| Bachelor of Arts in Digital Media | 2 |
| Bachelor of Science in Architecture | 3 |
| Master in Cinema and Television | 1 |
| School of Law and Political Sciences | 29 |

| Program name | Change of Program |
|---|-------------------|
| Bachelor of Arts in International Relations | 1 |
| Bachelor of Arts in Political Sciences | 1 |
| Law Degree | 25 |
| Master of Laws in Business Law | 2 |
| Total | 120 |

Course Management

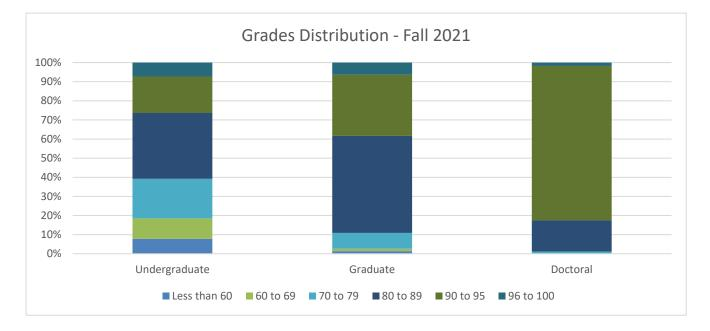
Variation of number of sections and average of Registered Students

This study shows the undergraduate class size distribution that includes all the lecture courses given in the main <u>Campus Kaslik</u>.

| Unit | Fall 2021-2022 | | | | Sp | oring 2021-20 | 22 |
|---|-------------------|------------------------------------|---------|--|-------------------|------------------------------------|---------|
| | Nb of sections | Total of Registered Students | Average | | Nb of sections | Total of Registered Students | Average |
| Faculty of Arts and Sciences | 486 | 10000 | 20.58 | | 395 | 8578 | 21.72 |
| Pontifical School of Theology | 30 | 540 | 18.00 | | 30 | 532 | 17.73 |
| School of Architecture and Design | 172 | 2487 | 14.46 | | 53 | 1011 | 19.08 |
| Business School | 124 | 3036 | 24.48 | | 120 | 2905 | 24.21 |
| School of Engineering | 310 | 3682 | 11.88 | | 152 | 2599 | 17.10 |
| School of Law and Political Sciences | 64 | 1757 | 27.45 | | 70 | 1940 | 27.71 |
| School of Medicine and Medical Sciences | 45 | 1739 | 38.64 | | 52 | 2065 | 39.71 |
| Total | 1231 | 23241 | 18.88 | | 872 | 19630 | 22.51 |

Grades Distribution

| Term average distribution | Fall 2021-2022 | | | Spri | ng 2021-20 | 22 |
|---------------------------|----------------|------|------|------|------------|------|
| | C1 | C2 | С3 | C1 | C2 | С3 |
| Less than 60 | 8% | 1% | 0% | 8% | 1% | 0% |
| 60 to 69 | 11% | 1% | 0% | 11% | 1% | 0% |
| 70 to 79 | 21% | 8% | 1% | 20% | 9% | 1% |
| 80 to 89 | 34% | 51% | 16% | 34% | 48% | 17% |
| 90 to 95 | 19% | 32% | 81% | 20% | 35% | 82% |
| 96 to 100 | 7% | 6% | 2% | 6% | 5% | 0% |
| Total | 100% | 100% | 100% | 100% | 100% | 100% |



Changed Grades by Faculty/Institute

Fall 2021-2022

| Unit | Request by Unit | Degraded Late | Incomplete | Re- Calculated | Total |
|---|--------------------|------------------|------------|-------------------|-------|
| Faculty of Arts and Sciences | 10 | 2 | 25 | 60 | 97 |
| Pontifical School of Theology | | | | 2 | 2 |
| School of Architecture and Design | | | 7 | 13 | 20 |
| Business School | 4 | | 40 | 104 | 148 |
| School of Engineering | 2 | | 7 | 12 | 21 |
| School of Law and Political Sciences | 2 | | 1 | 19 | 22 |
| School of Medicine and Medical Sciences | | | | 15 | 15 |
| Continuing Education: Music, Theology and others | 4 | | 6 | 2 | 12 |
| Total | 22 | 2 | 86 | 227 | 337 |

Faculty and Staff

Faculty Members by Type

661 Faculty Members out of which:

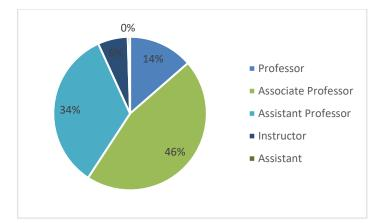
- \rightarrow 206 full-time faculty
- ightarrow 455 part-time faculty

Distribution of Full-time Faculty Members by Degree

| Degree | Nb. |
|-------------------|-----|
| Non Ph.D. holders | 22 |
| Ph.D./Doctorate | 184 |
| Total | 206 |

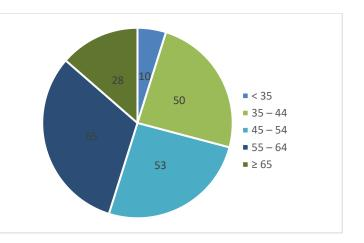
Distribution of Full-time Faculty Members by Rank

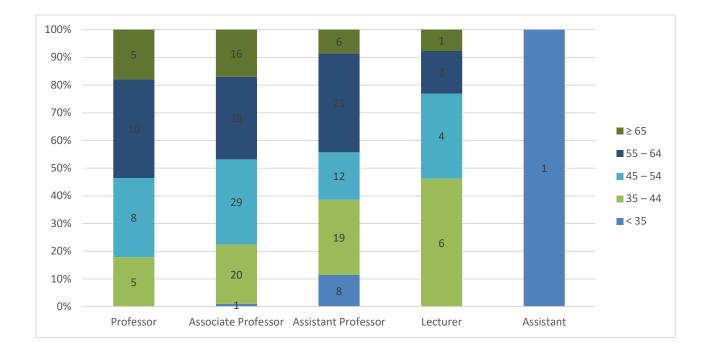
| Rank | Nb. |
|---------------------|-----|
| Professor | 28 |
| Associate Professor | 94 |
| Assistant Professor | 70 |
| Instructor | 13 |
| Assistant | 1 |



Full-time Faculty Members Age Distribution

| Age | Nb. | % |
|---------|-----|-----|
| < 35 | 10 | 5% |
| 35 – 44 | 50 | 24% |
| 45 – 54 | 53 | 26% |
| 55 – 64 | 65 | 32% |
| ≥ 65 | 28 | 14% |





Full-time Faculty Members Age Distribution by Rank

Faculty Applications and Recruitment

During the academic year 2021-2022, USEK considered 61 applications for teaching.

Requests for recruitment and decisions of Ad hoc commission are as following:

| | Fall 2021-2022 | Spring 2021-2022 |
|-------------------------------|----------------|------------------|
| Requests for recruitment | 38 | 23 |
| Favorable Decision | 28 | 19 |
| Not Favorable Decision | 6 | 3 |
| Applicant not reachable | 1 | N/A |
| Postponed Until Next Semester | 3 | N/A |
| Aborted | N/A | 1 |

International Relations

List of Memberships

- Advancing Quality, Global Business
 Education AACSB
- Agence Universitaire de la Francophonie (AUF)
- American Council on Education (ACE)
- Association Catholique des Instituts de Sciences de l'Éducation (ACISE)
- Association of Arab Universities (AARU)
- Association of Catholic Colleges and Universities (ACCU)
- Association of Governing Boards of Universities and Colleges (AGB)
- Association of Lebanese Universities
- Association of Collegiate Schools of Architecture (ACSA)
- Association des Facultés et Etablissements de Lettres et Sciences Humaines (AFELSH)
- Association of Arts Colleges in Arab Universities
- Association Internationale des Sociologues de Langue Française (AISLF)
- Association of Social Work at the Association of Arab Universities
- Association Internationale Espace Numérique Ouvert pour la Méditerranée (e-Omed)
- Babson Collaborative for Entrepreneurship Education
- Conférence de Psychologie universitaire de la FIUC (FIUCUP)
- Conférence Mondiale des Institutions
 Universitaires
- Catholiques de Philosophie (COMIUCAP)
- Conférence Internationale des Responsables des Universités et Instituts Scientifiques d'expression française (CIRUISEF)
- CHEA International Quality Group
- Communauté des Universités Méditerranéennes (CUM)
- Conseil Européen pour les Langues (CEL)

- Conférence des Recteurs de la région du Moyen-Orient (CONFREMO)
- Conférence Internationale des Doyens des Facultés de Médecine d'expression française (CIDMEF)
- Conférence Internationale des Formations d'Ingénieurs et Techniciens d'expression française (CITEF)
- DUZ Verlags- und Medienhaus GmbH
- EtherCAT Technology Group
- European Foundation for Management Development (EFMD)
- European Society for Engineering Education (SEFI)
- European Association for International Education (EAIE)
- European Association of Erasmus Coordinator (EAEC)
- European University Association (EUA)
- Fédération internationale des traducteurs (FIT)
- Fédération des universités catholiques européennes (FUCE)
- Fédération internationale des universités catholiques (FIUC)
- Foundation for Global Compact
- Global Engineering Deans Council
- International Network for Quality Assurance Agencies in Higher Education (INQAAHE)
- International Association of Universities (IAU)
- International Association of University Presidents (IAUP)
- International Federation of Library Associations and Institutions (IFLA)
- International Organization Development Association (IODA)
- Keystone Academic Solution
- Latin American Council of Social Science (CLASCO)

- National Career Development Association (NCDA)
- NAFSA
- National CyberWatch Center
- Online Learning Consortium (OLC) United States
- Principles for Responsible Management Education (PRME)
- Réseau FIGURE
- Réseau Méditerranéen des Ecoles d'Ingénieurs (RMEI)
- Réseau International d'Ecoles doctorales en sociologie (Rédoc)
- Réseau International Francophone des Etablissements de Formation de Formateurs (RIFEFF)
- Society of Colleges of Science In Arab Universities
- Union des Universités de la Méditerranée (UNIMED)

List of Agreements

General Agreements

Argentina

- Universidad Argentina John F. Kennedy, Argentina
- Universidad Nacional de Tres de Febrero, Argentina (UNTREF)

Austria

• University of Applied Sciences Upper Austria, Austria

Belgium

 Université Catholique de Louvain (UCL), Belgium

Brazil

- COIMBRA Group of Brazilian Universities, Brazil
- Universidade Federal de Sao Paulo, Brazil
- Pontifical Catholic University of Goiás, Brazil
- Pontifical Catholic University of Sao Paulo, Brazil
- Université Pontificale Catholique de Campinas, Brazil

Colombia

- Universidad Autonoma Del Caribe, Colombia France
- Ecole Supérieure des Sciences Commerciales d'Angers – ESSCA, France
- Sorbonne University, France
- Université Aix Marseille, France
- Université de Nîmes, France
- Université Catholique de Lyon (UCLy), France
- Université de Caen Normandie, France
- Université de Nantes, France
- Université de Tours, France
- Université Grenobles Alpes, France

- Université Paris Est Marne la Vallée (UPEM), France
- Université Paris-Est Créteil (UPEC), France
- Université Bretagne Sud, France
- Université de Bordeaux Ubx, France
- Université de Versailles Saint Quentin-en-Yvelynes, France
- Université Jean Moulin Lyon III, France
- Université Paris Descartes, France
- Université Paris-Sud -/Université Paris Saclay, France
- Université Claude Bernard Lyon 1 (UCBL), France
- Université Catholique de l'Ouest UCO, France
- Université de Poitiers, France
- Institut catholique de Toulouse, France
- Université Claude Bernard Lyon 1 (UCBL), France
- University of Poitiers, France
- Université de Nîmes, France
- Université de Lorraine, France
- Université Paris 8 VIII Vincennes Saint-Denis, France
- University of Rome Ter Vergata, France
- Université du littoral Côte D'opale UCLO, France

Germany

- Catholic University of Applied Sciences Mainz (Mainz CUAS), Germany
- Katholische Universität Eichstätt- Ingolstadt (KU), Germany
- University of Erfurt, Germany

Hungary

• Pázmány Péter Catholic University, Hungary

Italy

- University of Messina, Italy
- Catholic University of the Sacred Hearts of Rome, Italy
- Universita degli studi di Palermo , Italy

- International University of Languages and Media (IULM), Italy
- Universita degli studi di Napoli "L'Orientale", Italy

Iraq

Catholic University of Erbil (CUE), Iraq

Jordan

• American University of Madaba (AUM), Jordan

Mexico

- National Autonomous University of Mexico (UNAM), Mexico
- Universidad Panamericana, Mexico
- El Colegio d Mexico, Mexico

Poland

• The John Paul II Catholic University of Lublin, Poland

Russia

• Russian State Social University, Russia

Spain

- Universidad de Huelva, Spain
- University of Cadiz, Spain
- University of Deusto, Spain
- Universidad Fransisco de Vitoria, Spain

Switzerland

- Université de Fribourg, Switzerland
- Université de Lausanne, Switzerland

United Arab Emirates

- Ajman University, United Arab Emirates
- American University of Dubai (AUD), United Arab Emirates

United Kingdom

• Birmingham City University, United Kingdom

USA

- National Apostolate of Maronites NAM, USA
- Florida Institute of Technology, USA
- Norwich University, USA

Specific Agreement

Faculty of Arts and Sciences

- Université Aix Marseille, France
- Bradengurg University of Technology Cottbus-Senftenburg, Germany
- Catholic University of Applied Sciences Mainz (Mainz CUAS), Germany
- Centre International de Hautes Etudes Agronomiques Méditerranéennes - Institut Agronomique Méditerranéen de Bari (CIHEAM - IAMB), Italy
- Earth University, Costa Rica
- Ecole Nationale Supérieure des Arts Technique du Theatre ENSATT, France
- École Pratique des Hautes Études, France
- Institut La Valette, France-Institute of Alliance Plantatio, France
- Institut National des Langues et Civilisations Orientales (INALCO), France
- Intissar Foundation, United Arab Emirates
- Institut National Polytechnique de l'Ecole Nationale Supérieure d'Agronomie de Toulouse INP-ENSAT, France
- Institut National Polytechnique Toulouse, France
- Institut Supérieur des arts de Toulouse (IsdaT), France
- McGill University The Royal Institution for the Advancement of Learning, Canada
- Michigan State University, USA
- New Jersey Institute of Technology, USA
- UniLaSalle Beauvais, France
- Università Pontificia Salesiana, Italy
- Université Bretagne Sud, France
- Université Catholique de Louvain (UCL), Belgium
- Université Claude Bernard Lyon 1, France
- Université de Lorraine, France
- Université de Picardie Jules Verne, France
- Université de Tours-UFR Lettres, France
- Université Grenobles Alpes, France
- Université Laval, Canada
- Université Lumière Lyon 2, France

- Sorbonne Université, France
- Université Paris 1 Panthéon Sorbonne, France
- Université Paul Valery Montpellier III, France
- Université Polytechnique de Hauts de France, France
- Université Hauts de France, France
- Université Sorbonne Nouvelle Paris 3, France
- Université de Nantes, France
- Université de Tours-UFR Médecine, France
- University for Foreigners of Sienna, Italy
- University of Ottawa, Canada
- University of Sassari, Italy
- Université Pontificale Salésienne de Rome (UPS), Italy
- International University of Languages and Media (IULM), Italy
- Yes Academy, USA

School of Law and Political Sciences

- Francisco de Vitoria University, Spain
- Institut Catholique de Paris ICP, France
- Institut d'Etudes Politiques de Lyon France
- Syracuse University College of Law, USA
- Institut Catholique de Louvain (UCL), France
- Université de Montpellier, France
- Université de Poitiers, France
- Université Paris 1 Panthéon Sorbonne, France
- University of Erfurt, Germany
- La Sapienza University, Italy
- Université Jean Moulin Lyon 3, France
- Università di Corsica Pasquale Paoli, France

USEK Library

 Chambre de Commerce Arabo-Brésilienne, Brazil

Pontifical School of Theology

- Institute of Oriental Studies of Russian Academy of Sciences, Russia
- Martin-Luther-Universität Halle-Wittenberg, Germany
- Papieski Wydzial Teologiczny we Wroclawiu, Poland

- St. Ephrem Ecumenical Research Institute SEERI, India
- Université Catholique de Louvain (UCL), Belgium
- Université Catholique de Lyon (UCLy)
- Université Catholique de l'Ouest UCO
- علية بابل للفلسفة واللاهوت Babel College for
 Philosophy and Theology, Iraq

School of Architecture and Design

- Eastern Mediterranean University, Cyprus
- Ecole Nationale Supérieure d'Architecture de Paris La Villette, France
- École nationale Supérieure d'Architecture de Strasbourg (ENSAS), France
- La Sapienza University, Italy
- Politecnico di Torino, Italy
- Roma Tre University, Italy
- Universita di Siena, Italy
- Universita degli studi di Urbino Calo Bo UNIRUB, Italy
- Université de Strasbourg, France
- Université Ibn Khaldoun, Tunisia
- Université Paris Est Créteil Université Paris Est Marne la Vallée (UPEC-UPEM), France
- Université Paris Est Créteil (UPEC), France
- Université Paris Est Marne la Vallée (UPEM), France
- Ecole Polytechnique Privée de l'Université, Ibn Khaldoun, Tunisia
- Mission archéologique de Tyr, France
- Histoire et sources de Mondes Antiques, France
- Urbino Carlo Bo and Institut Italien de culture, Italy
- Urbino Carlo Bo, Italy
- Ecole Camondo, France

Business School

- Cleveland State University, United States
- Ecole Supérieure des Sciences Commerciales d'Angers - ESSCA, France
- EM Normandie, France

- ESCA Business School, Morocco
- La Sapienza University, Spain
- George Washington University, United States
- Groupe ISCAE (Institut Supérieur de Commerce et d'Administration des Entreprises), France
- Haute Ecole de Gestion de Genève, Switzerland
- Le Cordon Bleu International, France
- Université de Strasbourg, France
- Université Paris II Panthéon Assas, France
- EBS Business School, Germany
- Elsevier B. V. Digital Commons, Netherlands
- University of Minho, Portugal
- Zagreb School of Economics and Management, Croatia
- University of Stellenbosh, South Africa
- ESTA school of Business and Technology Belfort, France
- School of Management Strasbourg, France
- HEC Montreal, France
- CMA CGM MERIT, France
- University of Economics in Katowice, Poland

School of Engineering

- IMT Atlantique, France
- UniLaSalle Beauvais, France
- Université de Bordeaux, UBX -France
- Université de Nantes, France
- Université de Technologie de Compiègne
 (UTC), France
- Université d'Orléans, France
- Université Hauts de France, France
- Université Polytechnique de Hauts de France, France
- SUPSI Scula Universitaria Profesionale della Svizzera Italiana, Italy
- Università degli Studi di Sassari, Italy
- Ecole Superieure des Technologies et des Affaires – ESTA, France
- Ecole Centrale de Marseille, France
- Université Polytechnique de Hauts de France, France

- Institut National Supérieur des Sciences AgroSup Dijon) Agronomiques, de l'Alimentation et de l'environnement, France
- ISARA-Lyon, France
- Telecom ParisTech, France
- Université de Poitiers, France
- Université de Bordeaux Ubx, France
- ESTA school of Business and Technology -Belfort, France

School of Medicine and Medical Sciences

- Assistance Publique des Hopitaux de Paris, France
- Sorbonne University- Campus Pierre et Marie Curie, France
- Université de Tours-UFR Médecine, France
- Université Paris Descartes, Paris V- France
- Est Créteil (UPEC), France
- La Sapienza University, Italy
- CHU de Limoges, France
- Sorbonne Université DFMS FMSA, France
- Université Paris Sud XI France

International Grants

| Funding Agency | Title of the project |
|----------------------|--|
| CEDRE | Monitoring Control of a PV Farm (MONCPV) |
| MEPI | Sustainable Generation of local high quality poultry feed and soil conditioner by feeding Black Solider Fly Larvae from organic domestic solid waste. |
| HOPES-LEB | From Vocational Education to Higher or Further Education and/or Job Market (SkillED-LEB) |
| Asfari | Hackathon & Accelerator Project |
| Jean Monnet | JM Excellence Center EUMED |
| Hungarian Government | Restoration Project of the Historical Churches of Lebanon |
| Institut Français | SAFIR Call for Applications for Lebanese incubators/accelerators |
| Swiss Embassy | Syrian Refugees - Towards a political consensus on a comprehensive national policy |
| Private Funding | First Smart Farm concept in Lebanon |
| United Nations (UN) | Reconciling the past to build the future |
| Emirates Fondation | Lebanon Unsettled |
| | The Lebanese Diploma Supplement: LEBPASS |
| Erasmus + | Industrial and Innovation Competitiveness Cluster (I2C2') Sustainable Wastewater Treatment for Hospitals (SWaTH) Quality Insurance for Internationalization Process through Coil (QIIPCOIL) |
| | Technology-based Entrepreneurship for Supporting Sustainability in MENA Region/ MENA-Preneurs |

Higher Center for Research

List of projects supported by HCR - Year 2022

Faculty of Arts and Sciences

Department of Languages & Literatures

- Translation of Culture-related Elements and Idioms in Subtitling.
- Translating Culinary Terminology: From Direct Translation to Meta representation.

Department of Psychology & Social Sciences

• Psychological factors associated with obesity among Lebanese adults.

Department of Chemistry & Biochemistry

- Effect of apple cider Vinegar on blood glucose level in obese adults.
- Efficacy of Cinnamon in reducing weight among a sample of Lebanese Adolescents with Obesity.

Department of Biology

- Evaluation of Folate Methionine cycle disruptions in ADHD Lebanese patients and possible interventions.
- The native herpeto-fauna of the semi-desert northern Beqaa region: from data collection to conservation.
- Study of Cell-to-Cell Interactions and Impact of Inhibitory Metabolites Released by Indigenous Microbiota in Order to Ameliorate the Biological Security of Beehives in Apiculture.
- Molecular characterization of Lactic acid bacteria and yeasts in bakery and pastry starter ferments.

Department of Nutrition & Food Sciences

- Macronutrients and Micronutrients intake amid emergencies: A "Stepping Stone" to Sustainable Healthy Diet in Lebanon.
- Impact of Rapid weight loss (RWL) practices and unhealthy eating patterns on combat athletes' performance and health, for both recreational and elite athletes.
- Linking perfectionism to orthoerxa and eating disorders among Keserouan university students of Lebanese nationality.

List of projects supported by AUF and CNRSL

Faculty of Arts and Sciences

Department of Biology

• Caractérisation de l'état nutritionnel et métabo-génétique (AUF)

Department of Chemistry & Biochemistry

• Détection précoce par la salive biomarqueurs de patients atteints d'insuffisance cardiaque (AUF-CNRSL) **School of Engineering**

Civil Engineering

• BIM for Smart engineering (AUF)

Articles Publication 2022

Cumulative number of articles for full time Faculty members

| School/Faculty | 2021 | 2022 | |
|-------------------|------|------|--|
| Arts and sciences | 16 | 23 | |
| Engineering | 24 | 23 | |

| Medical school | 133 | 123 |
|----------------|-----|-----|
| Business | 1 | 5 |
| Theology | | 1 |
| Total | 174 | 175 |

Cumulative number of articles for Part time Faculty members

| School/Faculty | 2021 | 2022 | |
|-------------------|------|------|--|
| Arts and sciences | 2 | 11 | |
| Engineering | 12 | 14 | |
| Medical school | 11 | 25 | |
| Business | 4 | 10 | |
| Total | 29 | 60 | |

Library



"We are committed to build a culture that welcomes all and connects us with our patrons of today and tomorrow.

Our roadmap embarks on optimizing our resources and strengthening our discoverability"

Father Joseph Moukarzel, Library Director.

Overview

USEK Library (https://www.usek.edu.lb/library) has upheld its academic support by preserving and conserving the Lebanese culture heritage in all its aspects (historical, religious, and philosophical) and formats (newspapers, manuscripts, rare books, archives, photographs, and maps etc.).

The library is fully automated and many of its resources, electronic resources, and reference services are accessible from off-campus, providing a virtual atmosphere that support research.

The library provides customized reference and instruction services through online channels (webinars through Microsoft Teams, emails, chat online), and in person to walk-in users and classes to promote a culture of information literacy at all levels.

Researchers from Lebanon and abroad frequently visit the USEK Library for its rich yet historical collections particularly on Lebanon and the Middle East. The USEK library opens a total of 40 hours per week.

The print and electronic collections are enriched on a regular basis to support the University Curricula.

Print and Electronic Collection

- Monographs: 214,491 titles
- Print Journals titles: 1,904
- Print Newspapers titles: 100
- Occupied bookshelves: 7,172.61 Linear Meter
- Databases: 91
- Electronic Book titles: 672,081
- Electronic Journal titles: 126,853

Digital Collection

- USEK Library: 8,237.117 images (120 TB)
- Phoenix Center (Archives): 8,035.107 images (133 TB)

Special Collection

- Manuscripts: 2,158
- Rare Books: 4,774 Volumes (2,822 Titles)
- Microfilms: 2,461
- Microfiches: 215



Al-Mohajer, Issue 1, 1903



Caricature, Pierre Sadek Collection

Facts and Figures 2021-2022

Facilities

- Libraries: 4 (Main Campus, Zahle, Rmeich, Health Library)
- Seating capacity, total: 437
- **Public computer workstations, total:** 97 (6 self-service Copy-Print-Scan (CPS) multifunction machines)
- Study Rooms: 3 (18 seats)
- Conference Room: 1 (20 seats)

Public Services

- Items circulated, renewed, borrowed, or checked out: 2,501
- Interlibrary loan transactions: 580
- Information services consultations: 350
- Visitors Subscriptions: 90
- Library Tours: 32

Collection

- Monographs: 10,381 volumes
- Print journals: 44 titles
- Database: 91
- E-journal articles and E-books download: 233,706 approx.
- Book publishing: 1

Restoration Projects

- Restoration, total: 18 (3 in progress)
- Repair, total: 20

Staff

- Academic Libraries (Main Library and Branches): 16
- Conservation and Digitization Centers: 17
- Phoenix Center for Lebanese Studies (Archives): 15

Professional Development

- Attending online webinars, workshops and trainings total: 48
- Delivering series of webinars, training, workshops and lecture total: 7

Partnership

• Partnership between USEK Library and Moise Khayrallah Center aimed at implementing the Arabic OCR (Optical Character Recognition) technology to the digital periodicals from the Latin American collection housed at the USEK Library.

Physical Exhibits

• Jean Kmeid Exhibition



The Book of Psalms of David King and Prophet, 1610



Photo from Jean Kmeid Exhibition, 2022

USEK Cares

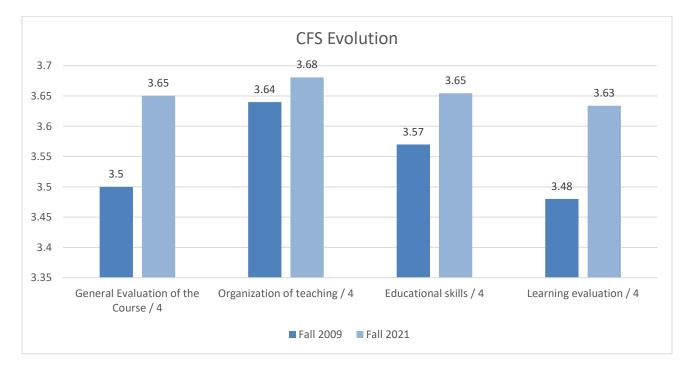
Financial Aid

- 17% of the total amount of tuition fees were covered by financial aid and scholarships during the year 2021-2022.
- > In Fall 2021, 50% of the students benefited from discounts on their tuition fees.

Continuous Teaching and Learning Improvement

Course Feedback Survey Results

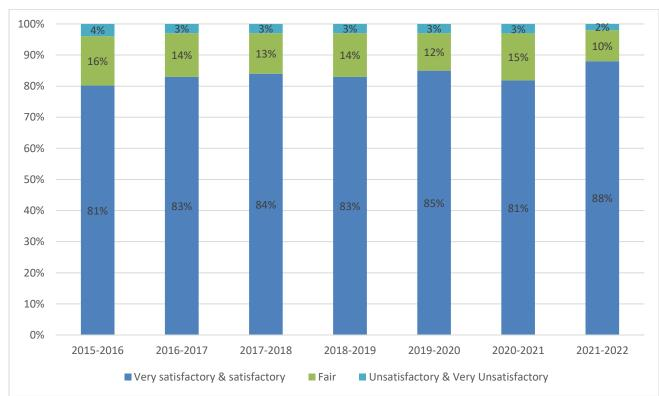
| Semester | General Evaluation of the Course / 4 | Organization of teaching / 4 | Educational skills / 4 | Learning evaluation / 4 |
|-----------|---|------------------------------|---------------------------|----------------------------|
| Fall 2009 | 3.5 | 3.64 | 3.57 | 3.48 |
| Fall 2010 | 3.46 | 3.61 | 3.52 | 3.44 |
| Fall 2011 | 3.48 | 3.64 | 3.56 | 3.49 |
| Fall 2012 | 3.65 | 3.69 | 3.71 | 3.68 |
| Fall 2013 | 3.57 | 3.64 | 3.64 | 3.59 |
| Fall 2014 | 3.68 | 3.73 | 3.73 | 3.7 |
| Fall 2015 | 3.70 | 3.75 | 3.75 | 3.73 |
| Fall 2016 | 3.69 | 3.69 | 3.69 | 3.72 |
| Fall 2017 | 3.71 | 3.75 | 3.76 | 3.73 |
| Fall 2018 | 3.71 | 3.76 | 3.76 | 3.73 |
| Fall 2019 | 3.71 | 3.75 | 3.75 | 3.72 |
| Fall 2020 | 3.63 | 3.69 | 3.68 | 3.63 |
| Fall 2021 | 3.65 | 3.68 | 3.65 | 3.63 |



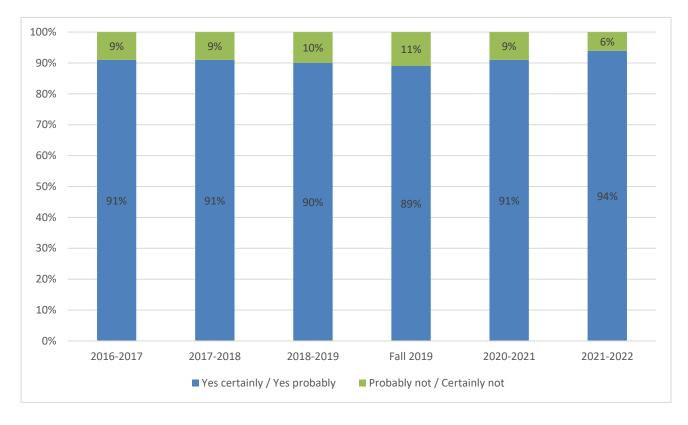
Welfare of people on campus

Students Participation

| Campus | Fall 2015 | Fall 2016 | Fall 2017 | Fall 2018 | Fall 2019 | Fall 2020 | Fall 2021 |
|--------|-----------|-----------|-----------|-----------|-----------|-----------|-----------|
| Kaslik | 5694 | 5328 | 5501 | 5350 | 4378 | 3819 | 6168 |
| Chekka | 160 | 116 | 119 | 81 | 47 | 33 | 38 |
| Rmeich | 87 | 59 | 50 | 35 | 30 | 13 | 13 |
| Zahle | 393 | 343 | 388 | 284 | 212 | 175 | 248 |
| Total | 6334 | 5846 | 6058 | 5750 | 4667 | 4040 | 6467 |



General Impression on the services at USEK



Possibility of choosing USEK in case of deciding to re-register in a university

Corporate Image

The data in this section reflects the statistics related to the period from February 2022 to August 2022.

Facebook

- Fans: 119.5K
- **Posts:** 206
- Reach/post: 6756
- avg. engagement/post: 115.7
- Page growth: 823

Instagram

- Followers: 19732
- **Posts:** 177
- avg. engagement/post: 294.3
- Page growth: 886

LinkedIn

- **Posts:** 146
- Engagement: 139.5K
- Impressions: 607.7K
- **Reach:** 316.9K

Twitter

- Followers: 10.7K
- **Tweets:** 100
- avg. engagement/tweet: 7.7
- Page growth: 45

YouTube

- Subscribers: 1180
- Videos: 6
- avg. engagement/video: 9
- Page growth: 70

